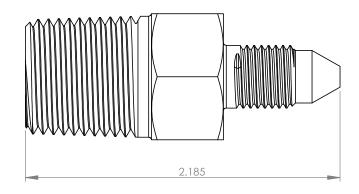
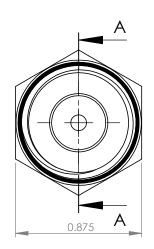


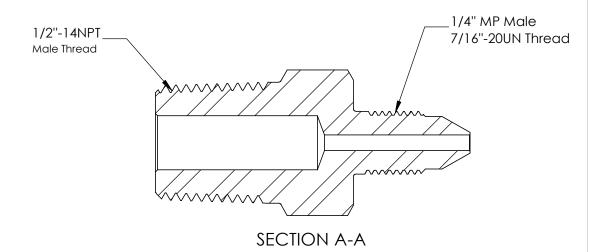
ULTRA PRESSURE COMPONENTS IS

5

PROHIBITED.







		UNLESS OTHERWISE SPECIF
	revision notes and dates	1) DIMENSIONS ARE IN INCHE 2) TOLERANCES:
		FRACTIONAL± 1/64"  ANGULAR: MACH± 2°  ONE PLACE DECIMAL ± .020  TWO PLACE DECIMAL ± .010  THREE PLACE DECIMAL ± .01
PROPRIETARY AND CONFIDENTIAL		3) THREADS UNIFIED CLASS 2A - 2B
THE INFORMATION CONTAINED IN THIS DRAWING IS THE SOLE PROPERTY OF ULTRA PRESSURE COMPONENTS. ANY		4) SURFACE FINISH 63uin Ra 5) CHAMFER THREADS: MALE - 30 ° TO ROOT
REPRODUCTION IN PART OR AS A WHOLE WITHOUT THE WRITTEN PERMISSION OF		FEMALE - 45 ° TO ROOT

UNLESS OTHERWISE SPECIFIED:		
1) DIMENSIONS ARE IN INCHES 2) TOLERANCES: "RACTIONAL± 1/64" ANGULAR: MACH± 2° ONE PLACE DECIMAL±.020 IWO PLACE DECIMAL±.010 IHREE PLACE DECIMAL±.005 3) THREADS UNIFIED CLASS	DRAWN CHECKED	
	DATE START	
	O	1
2A - 2B 4) SURFACE FINISH 63uin Ra 5) CHAMFER THREADS: MALE - 30 ° TO ROOT FFMALF - 45 ° TO ROOT	ultra	D

	NAME	DATE	
DRAWN	MH	11/1/2017	
CHECKED	KH	11/1/2017	1
DATE STARTED IN PRODUCTION:			
11/1/2017			



## **ULTRA PRESSURE COMPONENTS** HOUSTON, TX

TITLE:

1/2" NPT Male X 1/4" MP Male 15,000 psi

SIZE DWG. NO. 5404-8N4M REV

SCALE: 1.5:1

WEIGHT: 0.20

SHEET 1 OF 1